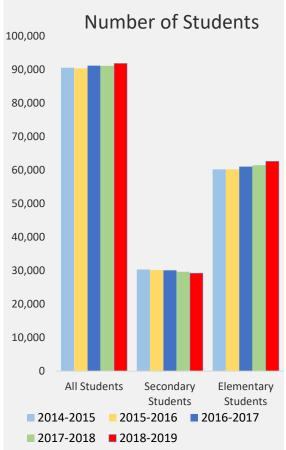
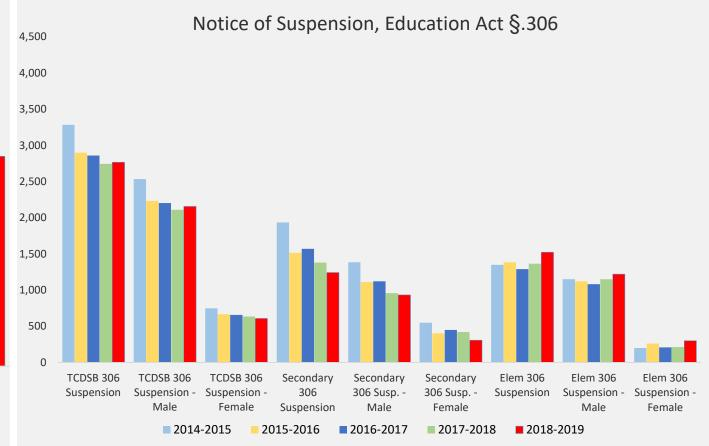
Notice of Suspension, Education Act §.306

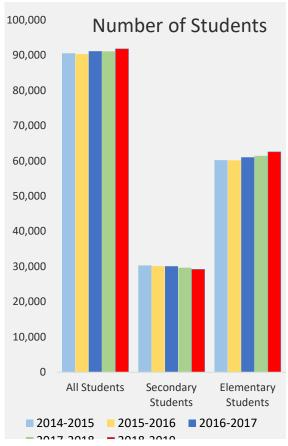
TCDSB	All	Secondary	Elementary	TCDSB 306	TCDSB 306	TCDSB 306	Secondary	Secondary	Secondary	Elem 306	Elem 306	Elem 306
	Students	Students	Students	Suspension	Suspension -	Suspension -	306	306 Susp	306 Susp	Suspension	Suspension -	Suspension -
					Male	Female	Suspension	Male	Female		Male	Female
2014-2015	90,541	30,319	60,222	3,285	2,536	749	1,936	1,386	550	1,349	1,150	199
2015-2016	90,333	30,149	60,184	2,900	2,234	666	1,515	1,111	404	1,385	1,123	262
2016-2017	91,144	30,109	61,035	2,861	2,204	657	1,571	1,122	449	1,290	1,082	208
2017-2018	91,107	29,673	61,434	2,746	2,110	636	1,381	959	422	1,365	1,151	214
2018-2019	91,818	29,225	62,593	2,767	2,157	610	1,243	935	308	1,524	1,222	302

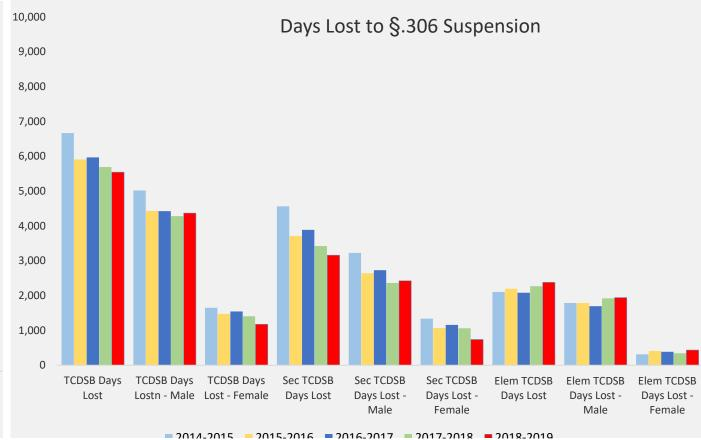




Days Lost to §.306 Suspension

TCDSB	All	Secondary	Elementary	TCDSB Days	TCDSB Days	TCDSB Days	Sec TCDSB	Sec TCDSB	Sec TCDSB	Elem TCDSB	Elem TCDSB	Elem TCDSB
	Students	Students	Students	Lost	Lostn - Male	Lost - Female	Days Lost	Days Lost -	Days Lost -	Days Lost	Days Lost -	Days Lost -
								Male	Female		Male	Female
2014-2015	90,541	30,319	60,222	6,669	5,017	1,652	4,565	3,228	1,337	2,104	1,789	315
2015-2016	90,333	30,149	60,184	5,909	4,431	1,478	3,711	2,644	1,067	2,198	1,787	411
2016-2017	91,144	30,109	61,035	5,970	4,425	1,545	3,889	2,729	1,160	2,081	1,696	385
2017-2018	91,107	29,673	61,434	5,694	4,285	1,409	3,424	2,362	1,062	2,270	1,923	347
2018-2019	91,818	29,225	62,593	5,547	4,369	1,178	3,164	2,425	739	2,383	1,944	439

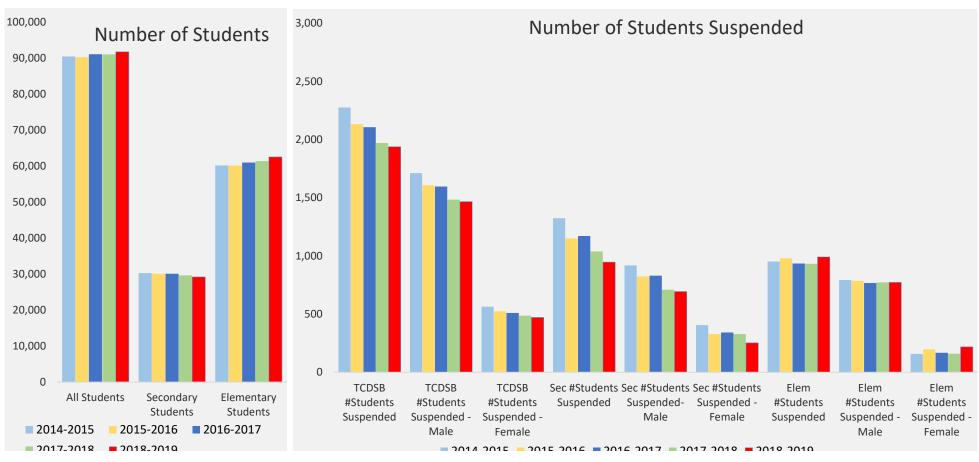




■ Z014-Z018 ■ Z018-Z019 ■ Z014-Z012 ■ Z012-Z012 ■ Z010-Z017 ■ Z011-Z019 ■ Z019-Z013

Number of Students Suspended

TCDSB	All	Secondary	Elementary	TCDSB	TCDSB	TCDSB	Sec	Sec	Sec	Elem	Elem	Elem
	Students	Students	Students	#Students	#Students	#Students	#Students	#Students	#Students	#Students	#Students	#Students
				Suspended	Suspended -	Suspended -	Suspended	Suspended-	Suspended -	Suspended	Suspended -	Suspended -
					Male	Female		Male	Female		Male	Female
2014-2015	90,541	30,319	60,222	2,275	1,712	563	1,324	919	405	951	793	158
2015-2016	90,333	30,149	60,184	2,132	1,608	524	1,151	823	328	981	785	196
2016-2017	91,144	30,109	61,035	2,107	1,597	510	1,172	830	342	935	767	168
2017-2018	91,107	29,673	61,434	1,970	1,483	487	1,038	710	328	932	773	159
2018-2019	91,818	29,225	62,593	1,939	1,467	472	947	694	253	992	773	219

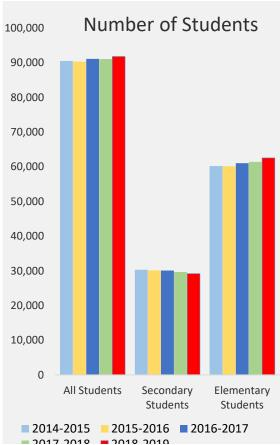


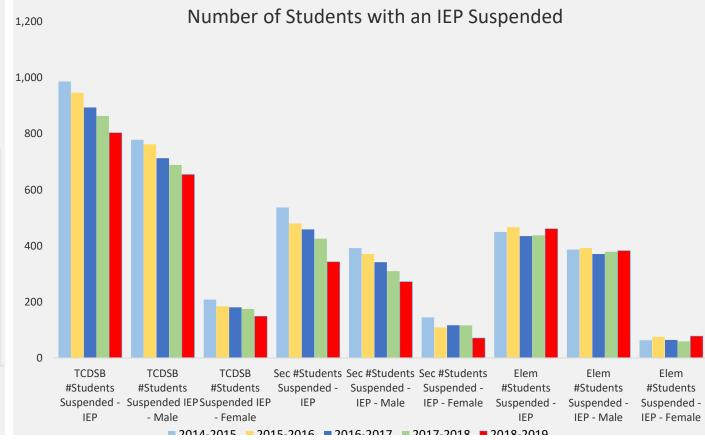
■ 5011-5010 ■ 5010-5013 ■ 5011-5019 ■ 5011-5019 ■ 5010-5019 ■ 5010-5019

Number of Students with an IEP Suspended

TCDSB	All Students	Secondary Students	Elementary Students
2014-2015	90,541	30,319	60,222
2015-2016	90,333	30,149	60,184
2016-2017	91,144	30,109	61,035
2017-2018	91,107	29,673	61,434
2018-2019	91,818	29,225	62,593

TCDSB	TCDSB	TCDSB	Sec	Sec	Sec	Elem	Elem	Elem
#Students	#Students	#Students	#Students	#Students	#Students	#Students	#Students	#Students
Suspended -	Suspended	Suspended	Suspended -	Suspended -	Suspended -	Suspended -	Suspended -	Suspended -
IEP	IEP - Male	IEP - Female	IEP	IEP - Male	IEP - Female	IEP	IEP - Male	IEP - Female
987	779	208	537	392	145	450	387	63
947	763	184	480	371	109	467	392	75
894	713	181	459	342	117	435	371	64
864	689	175	426	310	116	438	379	59
804	655	149	343	272	71	461	383	78



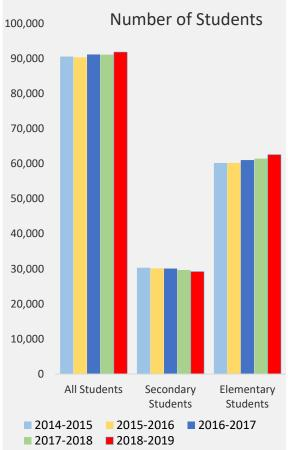


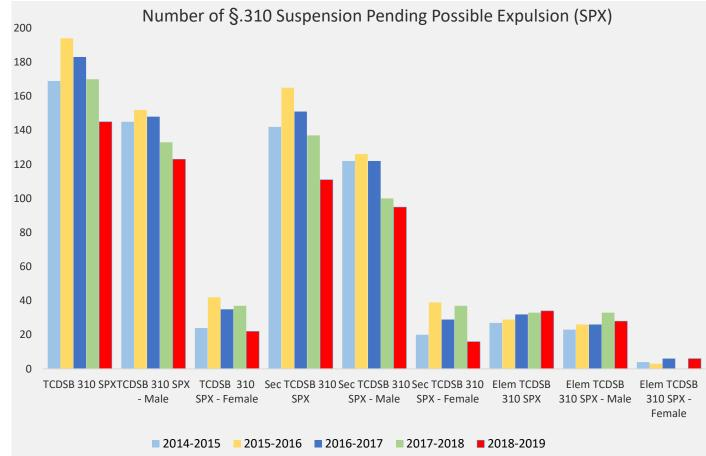
■ \$\tilde{\text{C11}} - \$\tilde{\text{C11}} \tag{\text{C11}} \tag{\text{C

Number of §.310 Suspension Pending Possible Expulsion (SPX) Issued

TCDSB	All Students	•	Elementary Students			
2014-2015	90,541	30,319	60,222			
2015-2016	90,333	30,149	60,184			
2016-2017	91,144	30,109	61,035			
2017-2018	91,107	29,673	61,434			
2018-2019	91,818	29,225	62,593			

TCDSB 310	TCDSB 310	TCDSB 310	Sec TCDSB	Sec TCDSB	Sec TCDSB	Elem TCDSB	Elem TCDSB	Elem TCDSB
SPX	SPX - Male	SPX - Female	310 SPX	310 SPX -	310 SPX -	310 SPX	310 SPX -	310 SPX -
				Male	Female		Male	Female
169	145	24	142	122	20	27	23	4
194	152	42	165	126	39	29	26	3
183	148	35	151	122	29	32	26	6
170	133	37	137	100	37	33	33	0
145	123	22	111	95	16	34	28	6

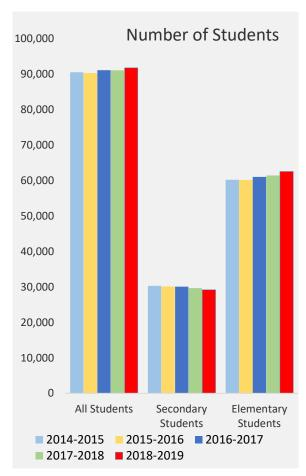


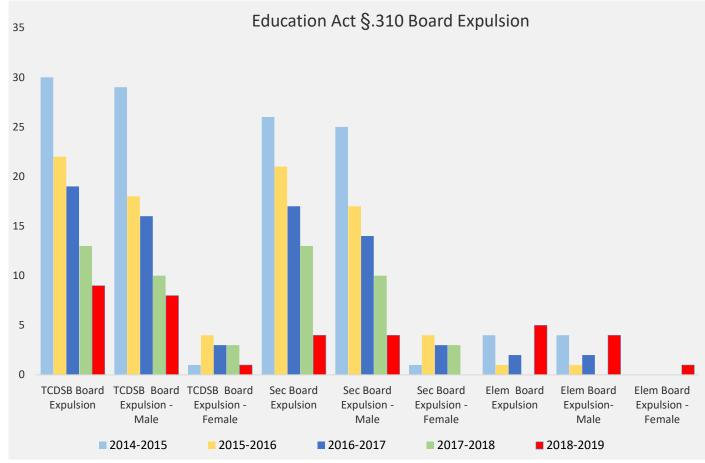


Education Act §.310 Board Expulsions

TCDSB	All Students	Secondary Students	Elementary Students
2014-2015	90,541	30,319	60,222
2015-2016	90,333	30,149	60,184
2016-2017	91,144	30,109	61,035
2017-2018	91,107	29,673	61,434
2018-2019	91,818	29,225	62,593

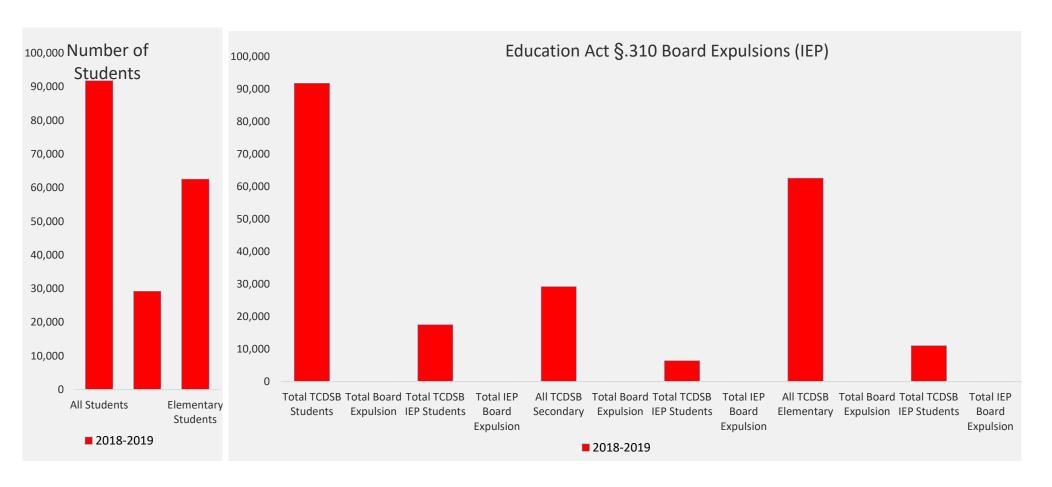
Board	Expulsion -	TCDSB Board Expulsion - Female	Expulsion	Expulsion -	Expulsion -	Elem Board Expulsion	Elem Board Expulsion- Male	Elem Board Expulsion - Female
30	29	1	26	25	1	4	4	0
22	18	4	21	17	4	1	1	0
19	16	3	17	14	3	2	2	0
13	10	3	13	10	3	0	0	0
9	8	1	4	4	0	5	4	1





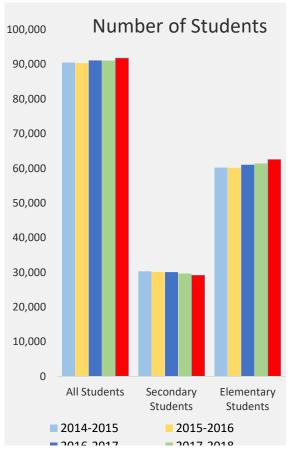
Education Act §.310 Board Expulsions (IEP)

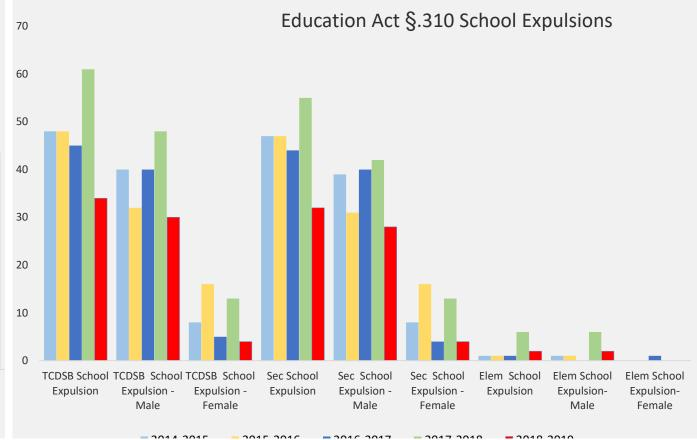
TCDSB	All	Secon	Eleme	Total	Total	Total	Total IEP	All TCDSB	Total	Total	Total IEP	All TCDSB	Total	Total	Total IEP
	Stude	dary	ntary	TCDSB	Board	TCDSB IEP	Board	Secondary	Board	TCDSB IEP	Board	Elementary	Board	TCDSB IEP	Board
	nts	Stude	Stude	Students	Expulsion	Students	Expulsion		Expulsion	Students	Expulsion		Expulsion	Students	Expulsion
		nts	nts												
2018-201	91,818	29,225	62,593	91,818	9	17,480	6	29,225	4	6,436	1	62,593	5	11,044	5



Education Act §.310 School Expulsions

TCDSB	All	Secondary	Elementary	TCDSB	TCDSB	TCDSB	Sec School	Sec School	Sec School	Elem	Elem School	Elem School
	Students	Students	Students	School	School	School	Expulsion	Expulsion -	Expulsion -	School	Expulsion-	Expulsion-
				Expulsion	Expulsion -	Expulsion -		Male	Female	Expulsion	Male	Female
					Male	Female						
2014-2015	90,541	30,319	60,222	48	40	8	47	39	8	1	1	. 0
2015-2016	90,333	30,149	60,184	48	32	16	47	31	16	1	1	. 0
2016-2017	91,144	30,109	61,035	45	40	5	44	40	4	1	C	1
2017-2018	91,107	29,673	61,434	61	48	13	55	42	13	6	6	0
2018-2019	91,818	29,225	62,593	34	30	4	32	28	4	2	2	0





■ 2U16-2U1/ ■ 2U1/-2U18 ■ 2U18-2U19 ■ 2U16-2U1/ ■ 2U1/-2U18 ■ 2U18-2U19

Total IEP

Expulsion

0

School

11,044

Education Act §.310 School Expulsions (IEP)

T		Studen	Studen	ntary	TCDSB	School	Total TCDSB IEP Students		Secondary		Total TCDSB IEP Students		Elementary		Total TCDSB IEP Students
21	018-2019	91,818	20 225	62,593	91.818	34	17.480	16	29,225	32	6.436	16	62.593	2	11,044

