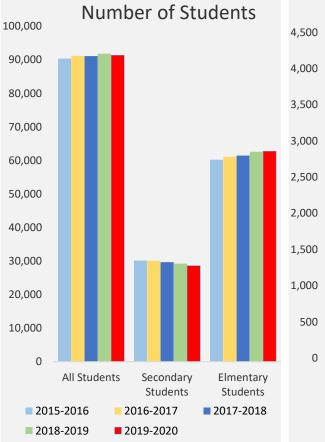
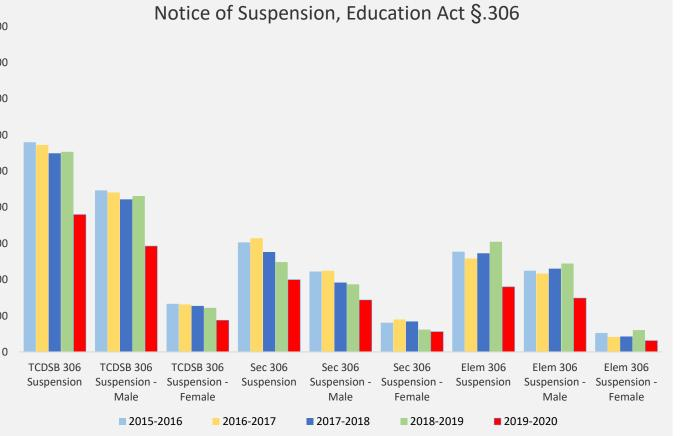
## Notice of Suspension, Education Act §.306

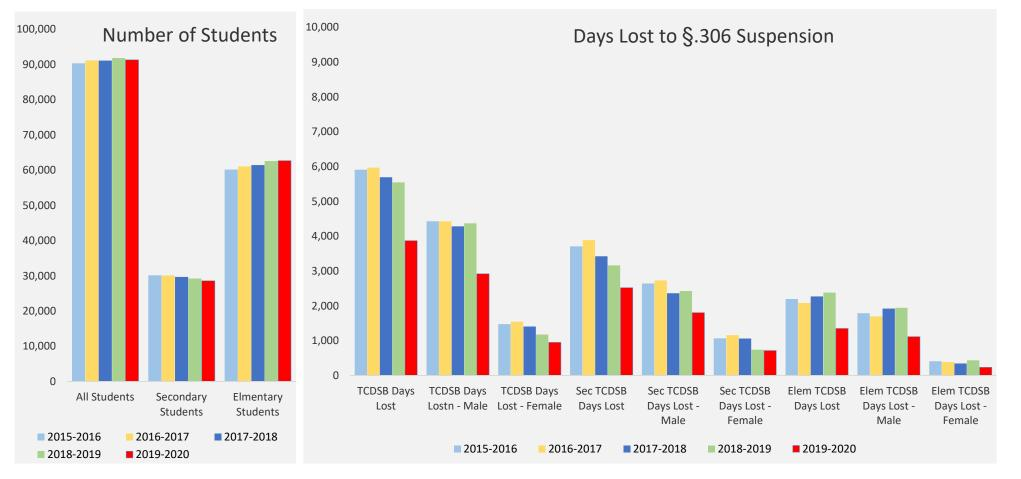
TCDSB	All	Secondary	Elmentary	TCDSB 306	TCDSB 306	TCDSB 306	Sec 306	Sec 306	Sec 306	Elem 306	Elem 306	Elem 306
	Students	Students	Students	Suspension	Suspension -	Suspension -	Suspension	Suspension -	Suspension -	Suspension	Suspension -	Suspension -
					Male	Female		Male	Female		Male	Female
2015-2016	90,333	30,149	60,184	2,900	2,234	666	1,515	1,111	404	1,385	1,123	262
2016-2017	91,144	30,109	61,035	2,861	2,204	657	1,571	1,122	449	1,290	1,082	208
2017-2018	91,107	29,673	61,434	2,746	2,110	636	1,381	959	422	1,365	1,151	214
2018-2019	91,818	29,225	62,593	2,767	2,157	610	1,243	935	308	1,524	1,222	302
2019-2020	91,324	28,612	62,712	1,899	1,463	436	999	719	280	900	744	156





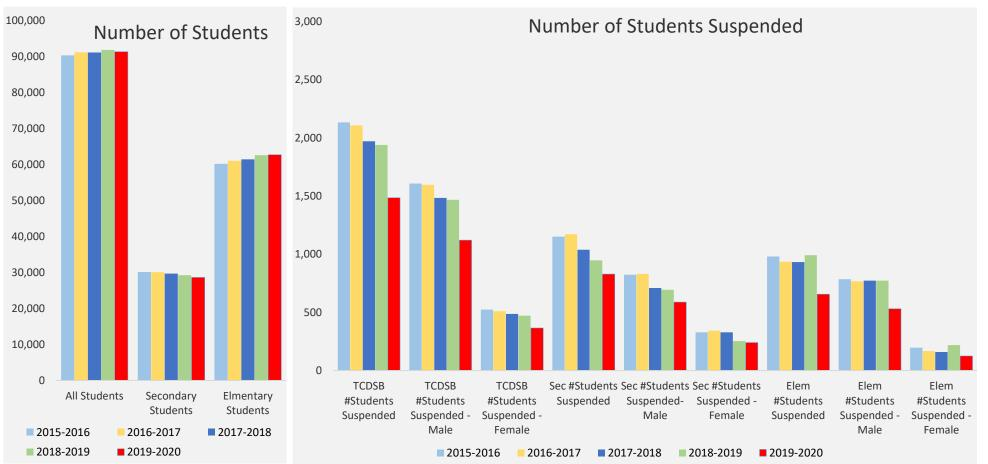
## Days Lost to §.306 Suspension

TCDSB	All	Secondary	Elmentary	TCDSB Days	TCDSB Days	TCDSB Days	Sec TCDSB	Sec TCDSB	Sec TCDSB	Elem TCDSB	Elem TCDSB	Elem TCDSB
	Students	Students	Students	Lost	Lostn - Male	Lost - Female	Days Lost	Days Lost -	Days Lost -	Days Lost	Days Lost -	Days Lost -
								Male	Female		Male	Female
2015-2016	90,333	30,149	60,184	5,909	4,431	1,478	3,711	2,644	1,067	2,198	1,787	411
2016-2017	91,144	30,109	61,035	5,970	4,425	1,545	3,889	2,729	1,160	2,081	1,696	385
2017-2018	91,107	29,673	61,434	5,694	4,285	1,409	3,424	2,362	1,062	2,270	1,923	347
2018-2019	91,818	29,225	62,593	5,547	4,369	1,178	3,164	2,425	739	2,383	1,944	439
2019-2020	91,324	28,612	62,712	3,875	2,925	950	2,523	1,806	717	1,352	1,119	233



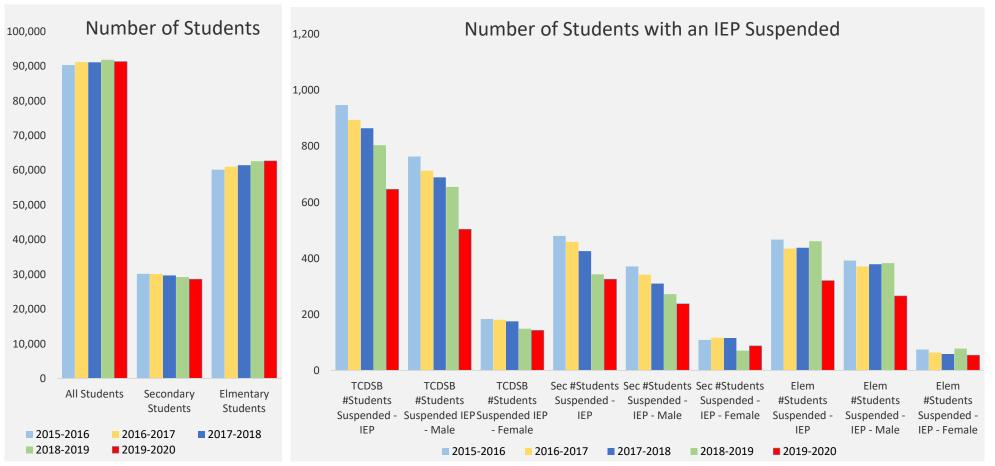
## Number of Students Suspended

TCDSB	All	Secondary	Elmentary	TCDSB	TCDSB	TCDSB	Sec	Sec	Sec	Elem	Elem	Elem
	Students	Students	Students	#Students	#Students	#Students	#Students	#Students	#Students	#Students	#Students	#Students
				Suspended	Suspended -	Suspended -	Suspended	Suspended-	Suspended -	Suspended	Suspended -	Suspended -
					Male	Female		Male	Female		Male	Female
2015-2016	90,333	30,149	60,184	2,132	1,608	524	1,151	823	328	981	785	196
2016-2017	91,144	30,109	61,035	2,107	1,597	510	1,172	830	342	935	767	168
2017-2018	91,107	29,673	61,434	1,970	1,483	487	1,038	710	328	932	773	159
2018-2019	91,818	29,225	62,593	1,939	1,467	472	947	694	253	992	773	219
2019-2020	91,324	28,612	62,712	1,485	1,120	365	829	589	240	656	531	125



### Number of Students with an IEP Suspended

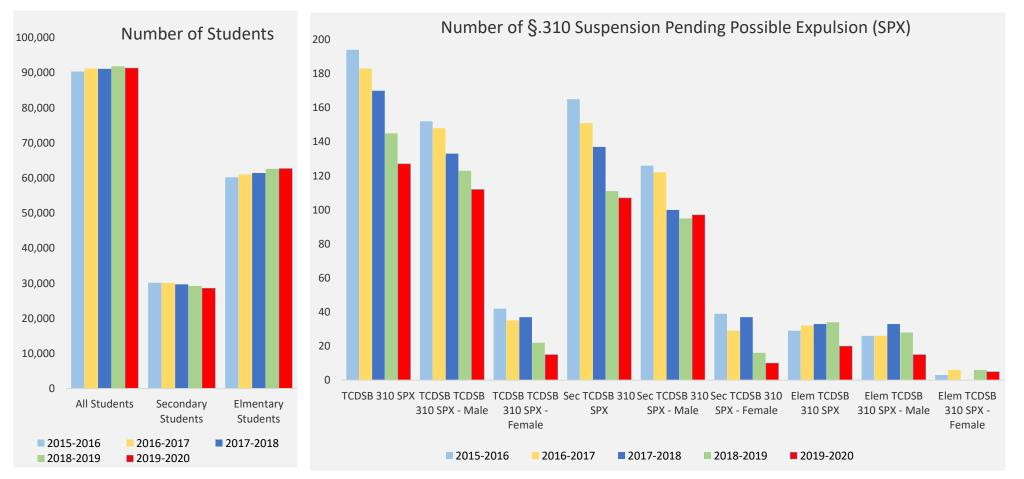
TCDSB	All	Secondary	Elmentary	TCDSB	TCDSB	TCDSB	Sec	Sec	Sec	Elem	Elem	Elem
	Students	Students	Students	#Students	#Students	#Students	#Students	udents #Students		#Students	#Students	#Students
				Suspended -	spended - Suspended Sus		Suspended -	Suspended -	Suspended -	Suspended -	Suspended -	Suspended -
				IEP	IEP - Male	IEP - Female	IEP	IEP - Male	IEP - Female	IEP	IEP - Male	IEP - Female
2015-2016	90,333	30,149	60,184	947	763	184	480	371	109	467	392	75
2016-2017	91,144	30,109	61,035	894	713	181	459	342	117	435	371	64
2017-2018	91,107	29,673	61,434	864	689	175	426	310	116	438	379	59
2018-2019	91,818	29,225	62,593	804	655	149	343	272	71	461	383	78
2019-2020	91,324	28,612	62,712	647	504	143	326	238	88	321	266	55



# Number of §.310 Suspension Pending Possible Expulsion (SPX) Issued

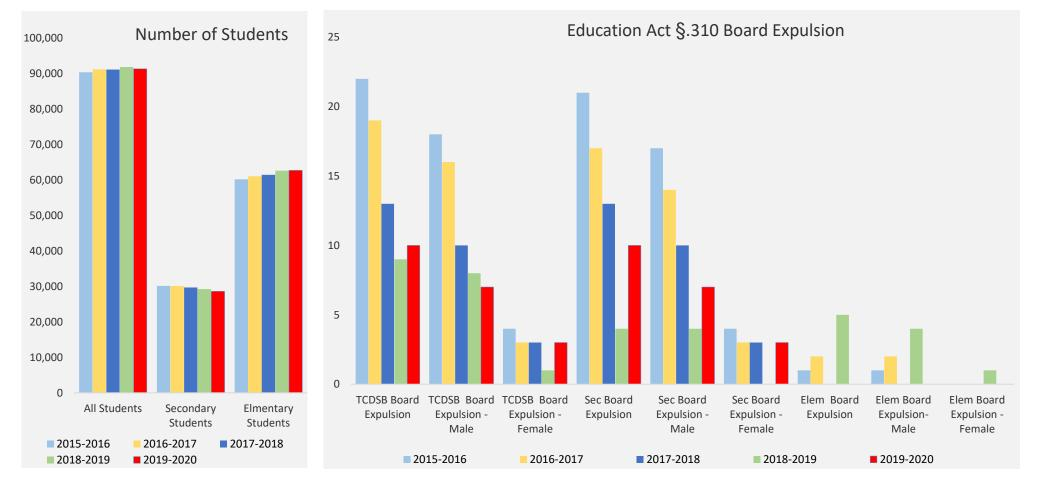
TCDSB	All Students	Secondary Students	Elmentary Students
2015-2016	90,333	30,149	60,184
2016-2017	91,144	30,109	61,035
2017-2018	91,107	29,673	61,434
2018-2019	91,818	29,225	62,593
2019-2020	91,324	28,612	62,712

TCDSB 310	TCDSB TCDSB	TCDSB TCDSB	Sec TCDSB	Sec TCDSB	Sec TCDSB	Elem TCDSB	Elem TCDSB	Elem TCDSB
••••								310 SPX -
	Male	Female		Male	Female		Male	Female
194	152	42	165	126	39	29	26	3
183	148	35	151	122	29	32	26	6
170	133	37	137	100	37	33	33	0
145	123	22	111	95	16	34	28	6
127	112	15	107	97	10	20	15	5



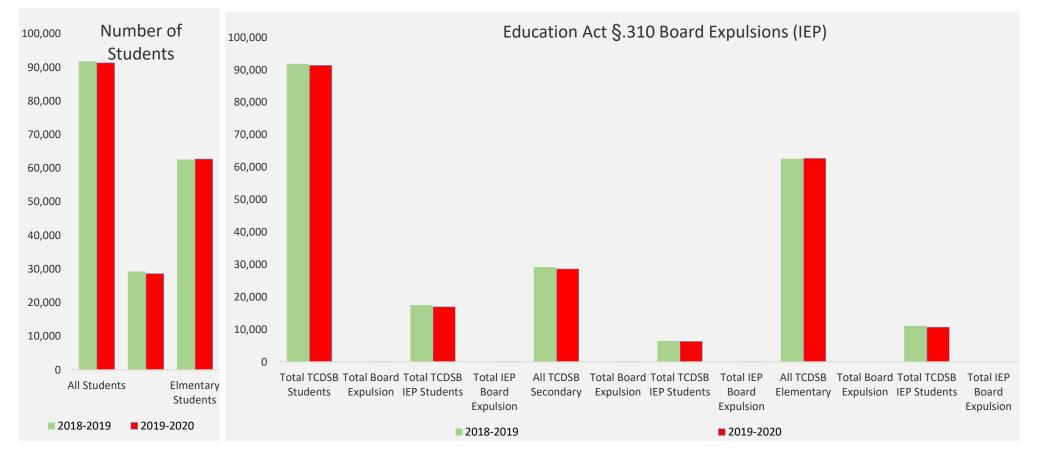
## **Education Act §.310 Board Expulsions**

TCDSB			Elmentary	TCDSB						Elem	Elem Board	Elem Board
	Students	Students	Students	Board	Expulsion -	Expulsion -	Expulsion	Expulsion -	Expulsion -	Board	Expulsion-	Expulsion -
				Expulsion	Male	Female		Male	Female	Expulsion	Male	Female
2015-2016	90,333	30,149	60,184	22	18	4	21	17	4	1	1	. 0
2016-2017	91,144	30,109	61,035	19	16	3	17	14	3	2	2 2	0
2017-2018	91,107	29,673	61,434	13	10	3	13	10	3	(	) C	0
2018-2019	91,818	29,225	62,593	9	8	1	4	4	0	5	5 4	1
2019-2020	91,324	28,612	62,712	10	7	3	10	7	3	0	) C	0



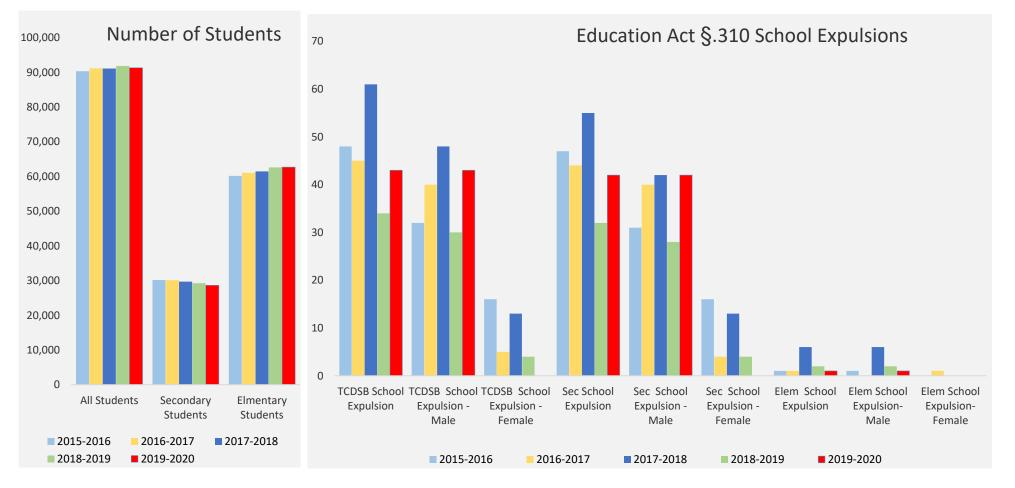
### Education Act §.310 Board Expulsions (IEP)

	Stude nts	dary Stude	··· /	TCDSB	Total Board Expulsion	TCDSB IEP				TCDSB IEP	Total IEP Board Expulsion		Total Board Expulsion	TCDSB IEP	Total IEP Board Expulsion
2018-2019	91,818	29,225	62,593	91,818	9	17,480	6	29,225	4	6,436	1	62,593	5	11,044	5
2019-2020	91,324	28,612	62,712	91,324	10	16,925	7	28,612	10	6,275	7	62,712	0	10,650	0



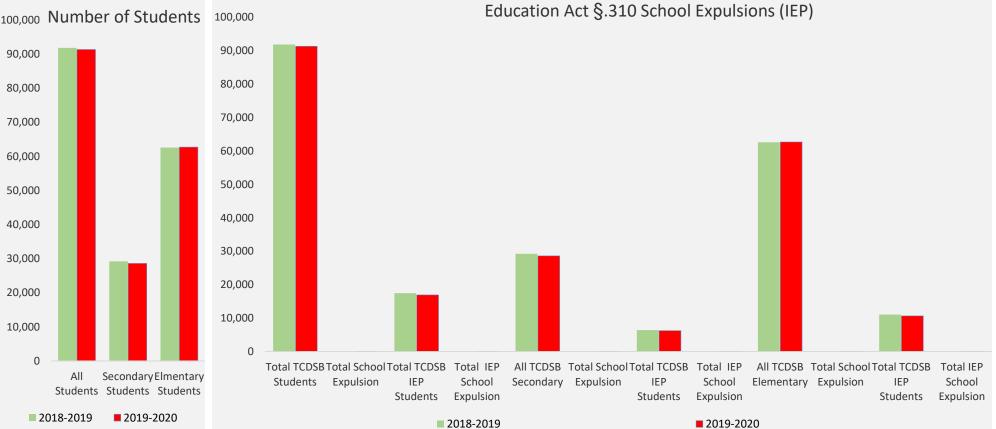
### **Education Act §.310 School Expulsions**

TCDSB	All	Secondary	Elmentary	TCDSB	TCDSB	TCDSB	Sec School	Sec School	Sec School	Elem	Elem School	Elem School
	Students	Students	Students	School	School	School	Expulsion	Expulsion -	Expulsion -	School	Expulsion-	Expulsion-
				Expulsion	Expulsion -	Expulsion -		Male	Female	Expulsion	Male	Female
					Male	Female						
2015-2016	90,333	30,149	60,184	48	32	16	47	31	16	1	1	0
2016-2017	91,144	30,109	61,035	45	40	5	44	40	4	1	0	1
2017-2018	91,107	29,673	61,434	61	48	13	55	42	13	6	6	0
2018-2019	91,818	29,225	62,593	34	30	4	32	28	4	2	2	0
2019-2020	91,324	28,612	62,712	43	43	0	42	42	0	1	1	0



### Education Act §.310 School Expulsions (IEP)

	Studen	ary Studen		TCDSB		Total TCDSB IEP Students		Secondary	Total School Expulsion	TCDSB IEP			Total School Expulsion	TCDSB IEP	Total IEP School Expulsion
2018-2019	91,818			91,818	34	17,480	16	29,225	32	6,436	16	62,593	2	11,044	0
2019-2020	91,324	28,612	62,712	91,324	43	16,925	18	28,612	42	6,275	17	62,712	1	10,650	1



100,000 Number of Students 100,000